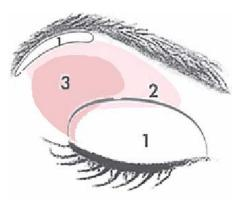
Droopy Eyes

Although drooping eyes that slope downward can be seen at any age, this is sometimes the look of mature eyes of other shapes as well.

- 1. Highlighter shade: Apply on brow bone, lid and along inner third of lower lashes.
- Midtone shade: Starting slightly in from the outside corner, bring the color across the crease into the inside corner of the crease.
- 3. Accent shade: Starting just slightly in from the outside corner, bring your color up and into the crease. Next, sweep contour color along the lower lash line, making sure once again, to start slightly in from the outside corner
- Eyeliner: Glide on along upper and (if desired) lower lashline. Soften with the Eyeliner/ Eyebrow Brush, if desired.
- 5. Mascara: Apply to upper and (if desired) to lower lashes.

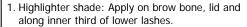




Created by Kellie Hammett, Ind. Sales Director

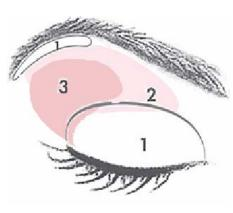
Droopy Eyes

Although drooping eyes that slope downward can be seen at any age, this is sometimes the look of mature eyes of other shapes as well.



- Midtone shade: Starting slightly in from the outside corner, bring the color across the crease into the inside corner of the crease.
- 3. Accent shade: Starting just slightly in from the outside corner, bring your color up and into the crease. Next, sweep contour color along the lower lash line, making sure once again, to start slightly in from the outside corner
- Eyeliner: Glide on along upper and (if desired) lower lashline. Soften with the Eyeliner/ Eyebrow Brush, if desired.
- 5. Mascara: Apply to upper and (if desired) to lower lashes.





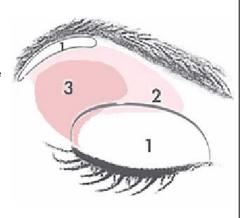
Created by Kellie Hammett, Ind. Sales Director

Droopy Eyes

Although drooping eyes that slope downward can be seen at any age, this is sometimes the look of mature eyes of other shapes as well.

- 1. Highlighter shade: Apply on brow bone, lid and along inner third of lower lashes.
- Midtone shade: Starting slightly in from the outside corner, bring the color across the crease into the inside corner of the crease.
- 3. Accent shade: Starting just slightly in from the outside corner, bring your color up and into the crease. Next, sweep contour color along the lower lash line, making sure once again, to start slightly in from the outside corner
- Eyeliner: Glide on along upper and (if desired) lower lashline. Soften with the Eyeliner/ Eyebrow Brush, if desired.
- 5. Mascara: Apply to upper and (if desired) to lower lashes.

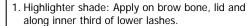




Created by Kellie Hammett, Ind. Sales Director

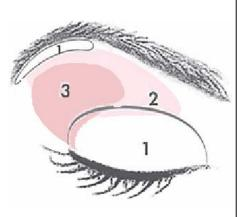
Droopy Eyes

Although drooping eyes that slope downward can be seen at any age, this is sometimes the look of mature eyes of other shapes as well.



- Midtone shade: Starting slightly in from the outside corner, bring the color across the crease into the inside corner of the crease.
- Accent shade: Starting just slightly in from the outside corner, bring your color up and into the crease. Next, sweep contour color along the lower lash line, making sure once again, to start slightly in from the outside corner
- Eyeliner: Glide on along upper and (if desired) lower lashline. Soften with the Eyeliner/ Eyebrow Brush, if desired.
- Mascara: Apply to upper and (if desired) to lower lashes.





Created by Kellie Hammett, Ind. Sales Director