## Boost your sales with the help of these items.

Why not pair the NEW! Mary Kay® Lash Primer with other Mary Kay® products and tools to your increase your sales this year



- 1 Oil-Free Eye Makeup Remover, 110 ml, ₹ **625** & 29 ml, ₹ **225**
- TimeWise® Targeted-Action™
  Eye Revitalizer, ₹ 1550
- TimeWise® Firming Eye Cream, ₹ 1500
- 4 Mary Kay® Mineral Eye Color, ₹ 199 each
- Mary Kay® Liquid Eyeliner, ₹ **450** 
  - Mary Kay<sup>®</sup> Eyeliner, ₹ **395**

### Finding the Right Customers

- Perfect for your customers who don't use any Mary Kay<sup>®</sup> mascara yet and want to enhance the look of their lashes with added volume.
- Perfect for your existing Mary Kay® mascara users who may want to use the new Mary Kay® Lash
   Primer for stronger and more voluminous-looking lashes
- Women who want to maximize the effects and wear of their mascara
- Women who want to enhance the look of their lashes without adding color for an easy, natural look
- Women who want to have a great and complete eye look
- Women of all ages



## Eye Delight: Special promotion\* for your customers!







# Get "wow" brows now!

## **Beautiful Brows** Made Easy

Creamy, long-wearing, waterproof formula

Mary Kay<sup>®</sup> Brow Definer Pencil – Soft Black, ₹ **395** 

Part Number: 10-034732



Strokes on smoothly for a well-defined look.



# Defining

For unbeatable brows, it's best to use a Mary Kay® Brow Definer Pencil to create the best shape.

#### Step 1

Start by using the mini spooley brush to remove any excess foundation or powder from your brows and to brush them neatly in place.

#### Step 2

To apply the brow pencil, make short, light strokes with the pencil from the beginning of the brow to the arch. For a softer look, apply the multibenefit mineral eye color as a brow powder. Use an angled brush to gently apply color and enhance brows.

#### Step 3

Use longer, feather-like strokes to finish the ends.

## Shaping

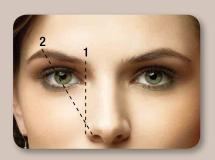
Eyebrows are beautifully expressive! The right shape makes a perfect frame for the eyes and can even give the illusion of an instant facelift by enhancing your eyes and your face.

Using a pencil as a guide, here's how beautiful brows shape up.



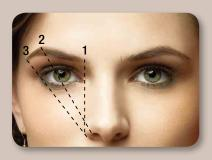
Step 1

Hold a pencil upright along the side of the nose. The brow should begin at the line where the pencil intersects the inner corner of the eye.



Step 2

Next, angle the pencil from the tip of the nose to the middle of the iris. The brow should arch highest at the point where the pencil crosses the brow.



Step 3

Finally, angle the pencil so it touches the outer edge of the nostril and intersects with the outer corner of the eye. This is where the eyebrow should end.

# total fairness solution

Immerse your skin in the nourishment of

## luminous fairness.


The highly innovative **Mary Kay®** MelaCEP™ Whitening System is a total fairness solution that tackles the multiple causes of uneven skin tone.

#### How to sell?

- The need for fairness is important throughout the year.
- Repromote MelaCEPTM to your current customers and also introduce the line to new ones.
- Customers can start off with the Daily Set for a basic regimen of Cleanse-Freshen-Moisturize, and then for those with deeper whitening needs, add on the Supplements for special treatment.
- Remind your customers that a daily regimen is essential to maintaining great skin. Fair skin looks luminous, healthy, radiant and that's a look we all want.









MelaCEP™ Foaming Cleanser, ₹ 900



MelaCEP™ Essence, ₹ 1850



MelaCEP™ Night Cream, **₹ 1400** 





Gst for ₹1

MelaCEP™ Day Moisturizer

with SPF 15 worth ₹ **1400**